

Introducing a biocarrier of high surface area (4000 M2/M3), with high BOD removal capacity for use in MBBR and to retrofit existing activated sludge systems.



BioChip Specifications

Protected active surface area Reference weight per 4,000 m² Surface Pore distribution Pore size Diameter (average) Thickness (average) Shape Outer ring shape-stabilizing Material Color Specific gravity (average) Solubility in water Melting index (190/5) Thermal decomposition Change of shape Hazardous decomposition products Appropriate extinguishing Standard packaging

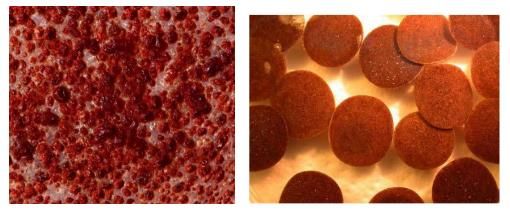
Delivery period

<mark>> 4,000 m²/m³</mark>

170 kg porous foam structure irregular not defined approx. 25 mm 1.0 mm circular, parabolic

PE (virgin material) and additives white approx. 0.95 kg/l (without biofilm) none 0.4 – 1.5 > 300 °C > 80 °C none Water spray, foam, dry powder, CO2 Big Bags, 255.00 kg net each, or bags, 28.33 kg net each (on request only) depending on stock availability





Active Biomass Growing in the Pore System

Fill Rate: 10-20%

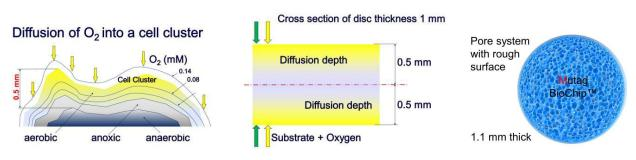
ACTIVE SURFACE AREA AVAILABILITY

The optimal supply of the biofilms with substrates and oxygen is reached at a layer thickness/depth of up to approx. 0.5 mm.

Hence, the task to be fulfilled by research and development is, among others, to create a surface which allows for the growth of biofilms having a max. thickness of up to 0.5 mm for ensuring an appropriate diffusion.

If the biofilm establishes on an even/plain or smooth surface, it tends to be quickly flushed off and in an uncontrolled way or, respectively, grows on to a thick and uncontrolled biofilm containing inactive biomass in the lower layers. Both cases would be of negative benefit.

The task is the protection of the active biomass up to a layer thickness of approx. 0.5 mm (ideal compliance with the optimal diffusion process) on the one hand and the adherence to the aforementioned layer thickness on the other hand; avoiding excessive growth and too thick layers. Hence, by means of the carrier configuration, it must be managed to create the opportunity to shear off/remove the excess sludge and hence, to maintain a biofilm thickness of up to 0.5 mm.



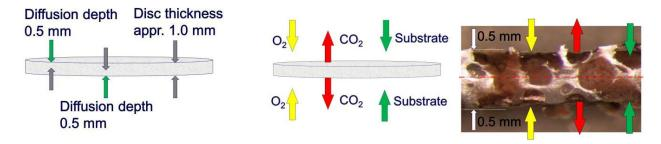
The illustration above shows the O₂ Nearly complete diffusion through removal up to the anoxic zone

the entire disc having a thickness of disc thickness of approx. 1.1 mm 1 mm thickness, from both sides

Carrier with active surface and to fulfill the requirements



When using stable, porous, disc-shaped carriers having a thickness of 1.0 - 1.2 mm, the active biofilm can establish inside of the pores and hence, the supply with substrates can be effected from both sides of the carrier.



Another requirement to be fulfilled is the maximum reduction of wear. In most cases, the reason for the occurrence of wear and abrasion of carriers is the kinetic energy. Any non-elastic, large, heavy, tubular, and hollow-body carriers which possibly even contain a huge amount of dead biomass, show a disadvantageous kinetic behavior compared to lightweight, flexible disc-shaped carriers. Flexible "buffer zones" in the plastic material maximally reduce wear. Additionally, the biofilm serves as lubricant layer.